

FD-150X Series

Static Rated Fire Damper with Sleeves 1½ Hour Fire Resistance Rating

Application

Model FD-150X series are approved for use in walls, floors, and partitions with fire resistance ratings less than 3 hours. This model carries a $1\frac{1}{2}$ hour UL fire damper label. UL 555 classifies static rated fire dampers for use in HVAC systems that are automatically shut down in the event of a fire.

Ratings

UL 555 Fire Resistance Rating

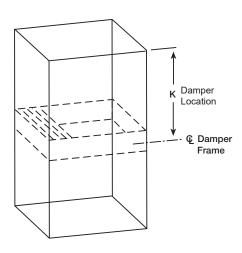
Fire Rating: 11/2 hours



* These dimensions are furnished approximately 1/4 in. (6mm) undersize.

Construction

	Standard	Optional			
Frame Material	Galvanized steel*	-			
Blade Material	Galvanized steel*	-			
Closure Spring	Stainless steel	-			
Fusible Link	165°F (74°C)	212°F (100°C)			
Mounting	Vertical	Horizontal			
* in gauges required by UL listing R13317					



Note: Horizontal dampers must be installed with the "K" dimension on the top side as shown (per UL test: see label on damper). Horizontal dampers must have the access door installed on the top side to facilitate re-opening of the blades should the link melt.



See complete marking on product.

UL 555 Classification R13317

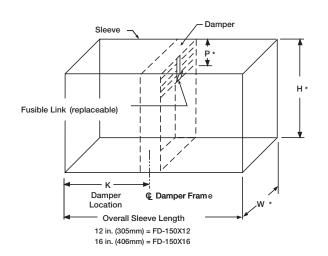
Model FD-150X meets the requirements for fire dampers established by:

National Fire Protection Association

NFPA Standards 80, 90A, & 101

International Building Codes (IBC)
California State Fire Marshal

Listing #3225-981:102



VERTICAL MOUNT

Options and Accessories

- Breakaway connections
- Clean wrap
- Closed indicator switch
- Flanges
- Grille tabs
- Retaining angles
- Transitions: B, C, CO, CR, and R

Document Links



INSTALLATION



CATALOG



SELECTION GUIDE



SPECIFICATIONS



WARRANTY



INSTALLATION SOLUTIONS

Type A & B

FD-150X series are supplied as single section only.

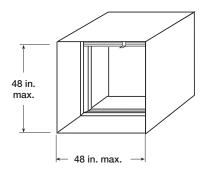
The following chart and illustrations show minimum and maximum damper section size and assembly configurations for multi-section dampers.

Size Limitations

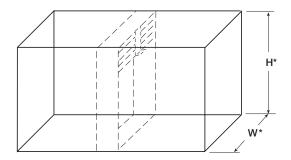
	Type A	Type B		
Inches	Vertical or Horizontal			
(mm)	Single Section			
Minimum	8 x 8	8 x 6		
Williamum	(203 x 203)	(203 x 152)		
NA avrimentura	48 x 48	48 x 42		
Maximum	(1219 x 1219)	(1219 x 1067)		

Installation of sizes larger than the maximum shown requires approval of the authority having jurisdiction.

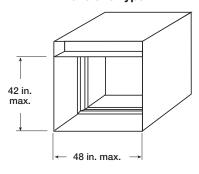
Maximum Single Section Dimensions Type A



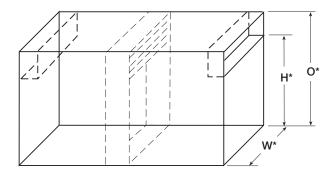
Type A



Maximum Single Section Dimensions Type B



Type B



Type B Overall Damper Dimensions

H*	0*
3 (76)	5 (127)
4 (102)	6 (152)
5 (127)	7 (178)
6 (152)	8 (203)
7 (178)	9 (229)
8 (203)	10 (254)
9 (229)	11 (279)
10 (254)	12 (305)
11 (279)	13 (330)
12 (305)	14 (356)
13 (330)	15 (381)
14 (356)	16 (406)
15 (381)	18 (457)
16 (406)	19 (483)
17 (432)	20 (508)
18 (457)	21 (533)
19 (483)	22 (559)
20 (508)	23 (584)
21 (533)	24 (610)
22 (559)	26 (660)

H*	0*		
23 (584)	27 (686)		
24 (610)	28 (711)		
25 (635)	29 (737)		
26 (660)	30 (762)		
27 (686)	31 (787)		
28 (711)	32 (813)		
29 (737)	33 (838)		
30 (762)	34 (864)		
31 (787)	36 (914)		
32 (813)	37 (940)		
33 (838)	38 (965)		
34 (864)	39 (991)		
35 (889)	40 (1016)		
36 (914)	41 (1041)		
37 (940)	42 (1067)		
38 (965)	44 (1118)		
39 (991)	45 (1143)		
40 (1016)	46 (1168)		
41 (1041)	47 (1194)		
42 (1067)	48 (1219)		
. ,	, ,		

^{*} Dimensions are in inches (mm). These dimensions are furnished approximately ½ in. (6mm) undersize.

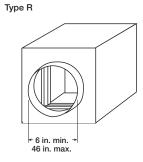
→ D*+2 →

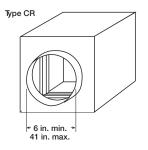
Factory sleeved FD-150X series dampers are available only as single section dampers.

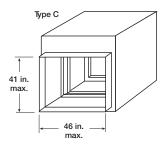
	Inches (mm)	C & CO		CR		R*1	
		Minimum	Maximum	Minimum	Maximum	Minimum	Maximum
	Vertical or Horizontal	6 x 5 (152 x 127)	46 x 41 (1168 x 1041)	6 (152)	41 (1041)	6 (152)	46 (1168)

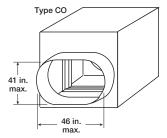
^{*1} With 2 in. (51mm) offset. Sizes adjust with 1 in. (25mm) offset.

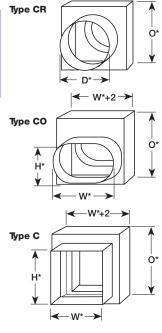
C, CO, CR transitions are positioned 1 in. (25mm) from bottom of sleeve.











H* or D*	0*	H* or D*	O*
5 (127)	8 (203)	24 (610)	29 (737)
6 (152)	9 (229)	25 (635)	30 (762)
7 (178)	10 (254)	26 (660)	31 (787)
8 (203)	11 (279)	27 (686)	32 (813)
9 (229)	12 (305)	28 (711)	33 (838)
10 (254)	13 (330)	29 (737)	34 (864)
11 (279)	14 (356)	30 (762)	36 (914)
12 (305)	15 (381)	31 (787)	37 (940)
13 (330)	16 (406)	32 (813)	38 (965)
14 (356)	18 (457)	33 (838)	39 (991)
15 (381)	19 (483)	34 (864)	40 (1016)
16 (406)	20 (508)	35 (889)	41 (1041)
17 (432)	21 (533)	36 (914)	42 (1067)
18 (457)	22 (559)	37 (940)	44 (1118)
19 (483)	23 (584)	38 (965)	45 (1143)
20 (508)	24 (610)	39 (991)	46 (1168)
21 (533)	26 (660)	40 (1016)	47 (1194)
22 (559)	27 (686)	40 (1016)	47 (1194)
23 (584)	28 (711)	41 (1041)	48 (1219)

^{*}Dimensions are in inches (mm). These dimensions are furnished approximately $\frac{1}{4}$ in. (6mm) undersize.

