Submittal: XG-2400

Linear Bar Grills 1/2" Border, Aluminum

1/8" Bars on 1/4" Center - 0°, 15° and 30° Deflection - Wall Mounted Model: XG-2400 XG-2400 - Wall Mounted Duct Width = Listed Width Neck Width = Listed Width - $\frac{1}{4}$ Snap-In Friction Spring Alignment Spline For Continuous Runs Core Width = Listed Width - $\frac{1}{2}$ **End View** Duct Length = Listed Length -Neck Length = Listed Length - $\frac{1}{4}$ 0° Deflection Core Length = Listed Length - $\frac{1}{2}$ Side View 15° Deflection Overall Face Length = Listed Length + $\frac{1}{2}$ Face Width = -isted Width + 30° Deflection

_		
Face	W	10 M

1. Available Finishes	2. Available Accessories	3. Available Options	4. Construction Details
Standard Finish: 01 White Optional Finish (extra charge) 02 Satin Silver 03 Black 04 Clear Anodized 28 Special/Setup Charge	L9 - Equalizing Grid DA - Aluminum Damper		 0, 15, 30 degree deflection available Extruded Aluminum construction Widths available in 1/2" increments from 1 1/2" to 24" Lengths available in single pieces up to 72". Longer sections are available only as separate non-connected sections. All Dimensions ±1/16"

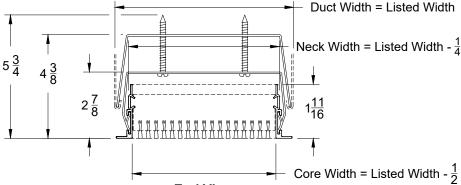
Revision: A Units: Inches Page: 1 OF 5 Date: 10/19/2023

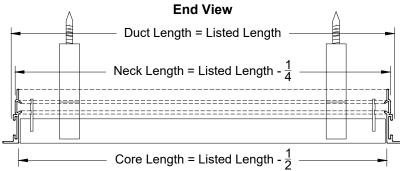
Submittal: XG-2400H

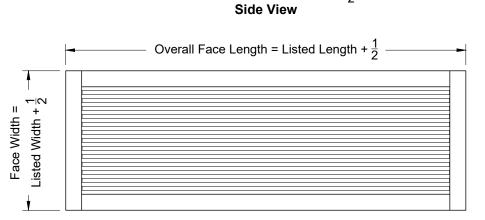
Linear Bar Grille 1/2" Border, Aluminum

Model: XG-2400H 1/8" Bars on 1/4" Center - 0°, 15° and 30° Deflection - Concealed Mount Hangers

XG-2400H - Concealed Mounted







Face View

30°	Defle	_ ection
	_	_

0° Deflection

15° Deflection

1. Available Finishes	2. Available Accessories	3. Available Options	4. Construction Details
Standard Finish: 01 White Optional Finish (extra charge) 02 Satin Silver 03 Black 04 Clear Anodized 28 Special/Setup Charge	L9 - Equalizing Grid DA - Aluminum Damper		 0, 15, 30 degree deflection available Extruded Aluminum construction Widths available in 1/2" increments from 1 1/2" to 24" Lengths available in single pieces up to 72". Longer sections are available only as separate non-connected sections. All Dimensions ±1/16"

Revision: A Date: 10/19/2023 Units: Inches Page: 2 OF 5

Submittal: XG-2400HC

Linear Bar Grille 1/2" Border, Aluminum

1/8" Bars on 1/4" Center - 0°, 15° and 30° Deflection - Combination Narrow Mount Model: XG-2400HC XG-2400HC - Combination Narrow Subframe Mount Opening Width = Listed Width + $\frac{9}{16}$ Duct Width = Listed Width Neck Width = Listed Width - $\frac{1}{4}$ Subframe Alignment Spline For Continuous Runs Core Width = Listed Width - $\frac{1}{2}$ Subframe Width = Listed Width + $1\frac{3}{16}$ **End View** Duct Length = Listed Length + $\frac{9}{16}$ Neck Length = Listed Length - $\frac{1}{4}$ 0° Deflection Core Length = Listed Length - $\frac{1}{2}$ Subframe Length = Listed Length + $1\frac{3}{16}$ **Side View** Overall Face Length = Listed Length + $\frac{11}{16}$ 15° Deflection -isted Width + <u>11</u> =ace Width = Face View 1. Available Finishes 2. Available Accessories 3. Available Options 4. Construction Details Standard Finish: L9 - Equalizing Grid • 0, 15, 30 degree deflection available Extruded Aluminum construction 01 White DA - Aluminum Damper Widths available in 1/2" increments Optional Finish (extra charge) from 1 1/2" to 24" 02 Satin Silver 03 Black • Lengths available in single pieces 28 Special/Setup Charge up to 72". Longer sections are available only as separate non-connected sections. All Dimensions ±1/16"

Revision: B



Submittal: XG-2400HP

Linear Bar Grille 1/2" Border, Aluminum

1/8" Bars on 1/4" Centers - 0°, 15° and 30° Deflection - Concealed Mount Model: XG-2400HP **XG-2400HP - Concealed Spline Subframe** Duct Width = Listed Width -Neck Width = Listed Width - $\frac{1}{4}$ Subframe Alignment Spline For Continuous Runs Core Width = Listed Width - $\frac{1}{2}$ Subframe Width = Listed Width + $1\frac{15}{16}$ **End View** Opening Length = Listed Length + $\frac{11}{16}$ Duct Length = Listed Length Subframe Neck Length = Listed Length - $\frac{1}{4}$ 0° Deflection Core Length = Listed Length - $\frac{1}{2}$ Subframe Length = Listed length + $1\frac{15}{16}$ Side View Overall Face Length = Listed Length + $\frac{1}{2}$ 15° Deflection Face Width = isted Width + Face View 1. Available Finishes 2. Available Accessories 3. Available Options 4. Construction Details Standard Finish: L9 - Equalizing Grid • 0, 15, 30 degree deflection available Extruded Aluminum construction 01 White DA - Aluminum Damper Optional Finish (extra charge) Widths available in 1/2" increments from 1 1/2" to 24" 02 Satin Silver 03 Black • Lengths available in single pieces 28 Special/Setup Charge up to 72". Longer sections are available only as separate non-connected sections. All Dimensions ±1/16"

Revision: B



Submittal: XG-2400HW

Linear Bar Grille 1/2" Border, Aluminum

1/8" Bars on 1/4" Centers - 0°, 15° and 30° Deflection - Narrow Mounted Model: XG-2400HW **XG-2400HW - Narrow Mounted Subrame** Duct Width = Listed Width Neck Width = Listed Width - $\frac{1}{4}$ Subframe -Alignment Spline For Continuous Runs Core Width = Listed Width - $\frac{1}{2}$ Opening Width = Listed Width + $\frac{9}{16}$ **End View** Opening Length = Listed Length + $\frac{11}{16}$ Duct Length = Listed Length Subframe Neck Length = Listed Length -2 0° Deflection Core Length = Listed Length - $\frac{1}{2}$ Opening Length = Listed Length + $\frac{9}{16}$ 15° Deflection Side View Overall Face Length = Listed Length + $\frac{1}{2}$ Listed Width + $\frac{1}{2}$ =ace Width = **Face View** 1. Available Finishes 2. Available Accessories 3. Available Options 4. Construction Details Standard Finish: L9 - Equalizing Grid • 0, 15, 30 degree deflection available Extruded Aluminum construction 01 White DA - Aluminum Damper Widths available in 1/2" increments Optional Finish (extra charge) from 1 1/2" to 24" 02 Satin Silver 03 Black • Lengths available in single pieces 28 Special/Setup Charge up to 72". Longer sections are available only as

separate non-connected sections.

All Dimensions ±1/16"