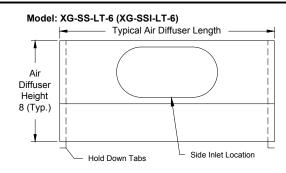


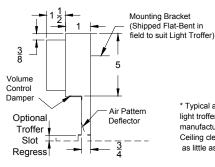
## Light Troffer Diffuser Galvanized Steel

Models: XG-SS-LT-6 Single Sided Supply - Non Insulated

XG-SSI-LT-6 Single Sided Supply - Insulated XG-SSR-LT-6 Single Sided Return - Non Insulated XG-SSRI-LT-6 Single Sided Return - Insulated

XG-DS-LT-6 Double Sided Supply - Side Inlet - Non Insulated XG-DSI-LT-6 Double Sided Supply - Side Inlet - Insulated XG-DST-LT-6 Double Sided Supply - Top Inlet - Non Insulated XG-DSTI-LT-6 Double Sided Supply - Top Inlet - Insulated

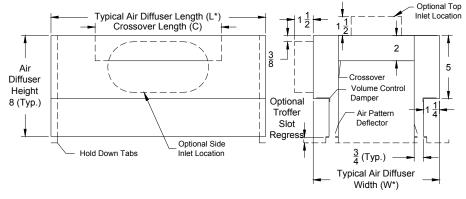




| Nominal<br>Light Troffer<br>Length | Typical Return<br>Length |
|------------------------------------|--------------------------|
| 24                                 | 17                       |
| 36                                 | 25 3/4                   |
| 48                                 | 40                       |

\* Typical air diffuser lengths vary with air handling light troffer manufacturer. Specify the light fixture manufacturer's name and model number on all orders. Ceiling clearance required is typically 8" but can be as little as 6" above the ceiling line.

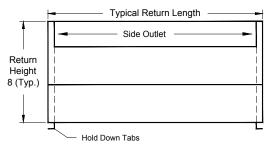
## Model: XG-DS-LT-6, XG-DSI-LT-6 (Options: XG-DST-LT-6, XG-DSTI-LT-6)

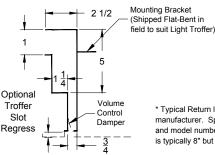


|      | Nominal<br>Light Troffer |    | Typical Air<br>Diffuser Dimensions |    |  |
|------|--------------------------|----|------------------------------------|----|--|
| (Wie | (Width x Length)         | W* | L*                                 | С  |  |
|      | 12 x 48                  | 12 | 40                                 | 18 |  |
|      | 24 X 24                  | 24 | 17                                 | 12 |  |
|      | 24 X 48                  | 24 | 40                                 | 18 |  |
|      | 36 X 36                  | 36 | 25 3/4                             | 18 |  |

\* Typical air diffuser widths and lengths vary with air handling light troffer manufacturer. Specify the light fixture manufacturer's name and model number on all orders. Ceiling clearance required is typically 8" but can be as little as 6" above the ceiling line. Top inlet units extend above this dimension. Entire diffuser is shipped completely assembled to the job site.

## Model: XG-SSR-LT-6 (XG-SSRI-LTI-6)





|   | Nominal<br>Light Troffer<br>Length | Typical Return<br>Length |
|---|------------------------------------|--------------------------|
| Γ | 24                                 | 17                       |
| Γ | 36                                 | 25 3/4                   |
|   | 48                                 | 40                       |

\* Typical Return lengths vary with air handling light troffer manufacturer. Specify the light fixture manufacturer's name and model number on all orders. Ceiling clearance required is typically 8" but can be as little as 6" above the ceiling line.

Notes: ☐ (check if provided)

| 1. Available Finishes | 2. Available Accessories | 3. Available Options             | 4. Construction Details  |
|-----------------------|--------------------------|----------------------------------|--|
| Standard Finish:      |                          | EI - Externally Insulated        | Electrogalvanized steel plenum                                 |
| 27 -Black Edges       |                          | CC - Closed Cell Foam Insulation |  |
|                       |                          |                                  | <ul><li>Plenum inlets available in 4", 5", 6" and 7"</li></ul> |
|                       |                          |                                  |  |
|                       |                          |                                  | Round or oval  |
|                       |                          |                                  |  |
|                       |                          |                                  | Other sizes may be available                                   |
|                       |                          |                                  |  |